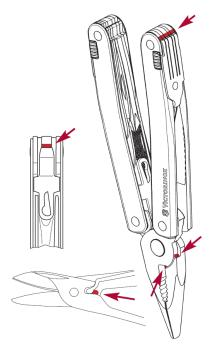


Care Tips for Victorinox SwissTool / SwissTool Spirit

The various tools are manufactured from high-quality steel. Its characteristics are matched to the requirements of the area of use. The necessary final hardness and corrosion resistance are achieved through tempering and annealing the steel along with the final polishing processes. Regular cleaning and oiling are important for your Tool to function properly.



General care instructions

Open and close the blades several times in warm water until they move easily again. After drying, place a small drop of oil between the blades and the tool shank or spring as well as other friction points. **Never** clean your SwissTool or SwissTool Spirit in a dishwasher!

Knife Oil: When selecting a lubricant, various factors need to be taken into account, including legal provisions relating to the safety of foodstuffs. Some oils intended for pocket knives do not provide satisfactory lubrication or may even prevent the knife from working properly (causing it to stick, for example). Also, please heed the general food regulations.

Our recommendation Multi Tool Oil (Victorinox part no. 4.3302)

Benefits of our Multi Tool Oil are

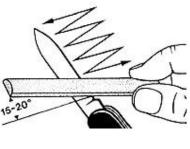
- Neutral taste and smell
- Highly resistant to ageing
- Good wear and corrosion protection qualities
- Food-safe

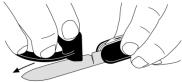
Resharpening instructions

Straight cut: Resharpen using a whetstone at an angle of 15 - 20°. This will result in a cutting angle of 30 - 40°. If resharpening on a grinding wheel, always cool with plenty of water to avoid excessive temperatures and the resulting damage caused.

Serrated cut: Hone the blade with a sharpening stone by pulling it across the flat side of the serrated cut at an angle of $15 - 20^{\circ}$.

All of this is faster and easier with the Victorinox Knife Sharpener «7.8714». It is suited for sharpening **both straight and serrated cut blades**.





Victorinox AG

Customer Service

April 4, 2018

Qd-00662_EN